

- Anna's Ribbons and Bows
- Rubans et Boucles d'Anna
- Cintas y Lazos de Anna
- .



Handbook instructions can be found at:

Les instructions du manuel peuvent se trouver à:

Las instrucciones del manual se pueden encontrar en:


Die Anleitung finden Sie unter:

www.cricut.com/handbook




























9 21 33



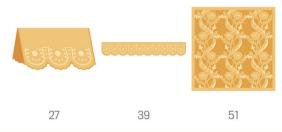


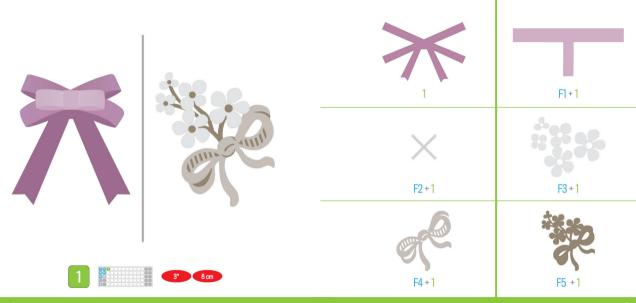
58 11 23




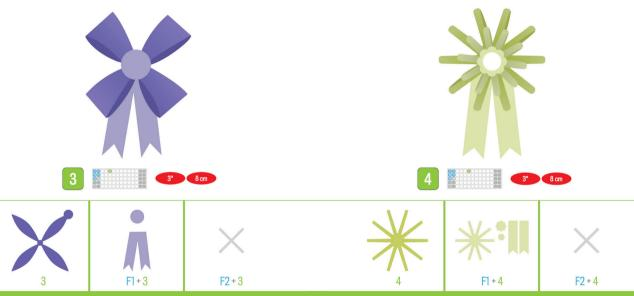


49 3 15

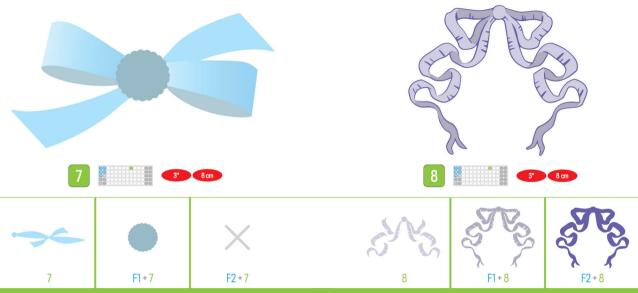




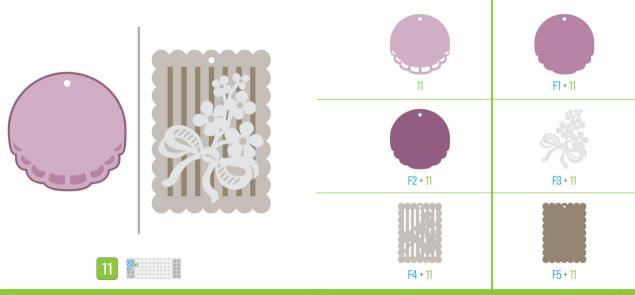








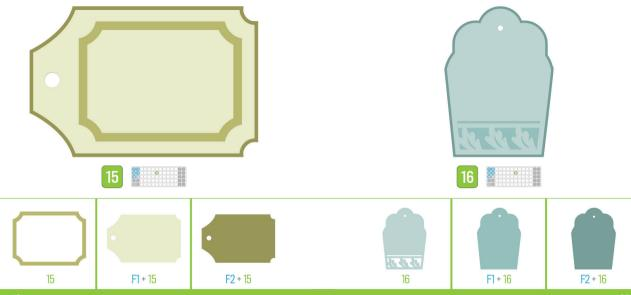


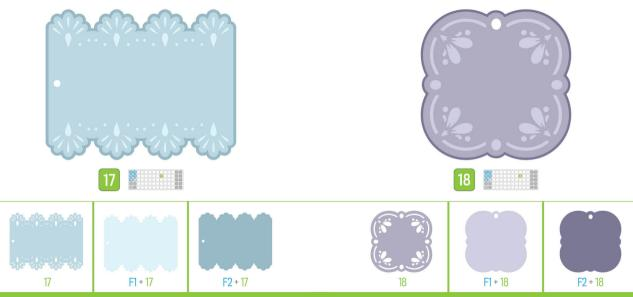










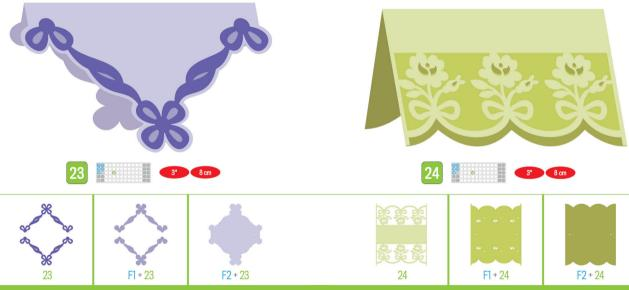


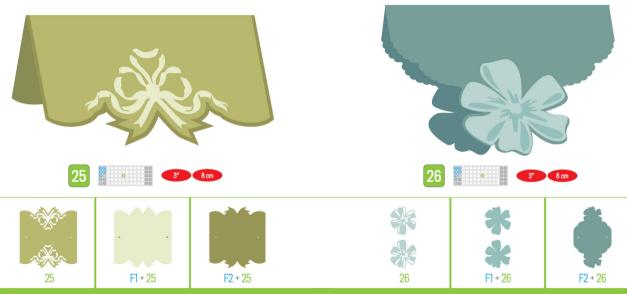


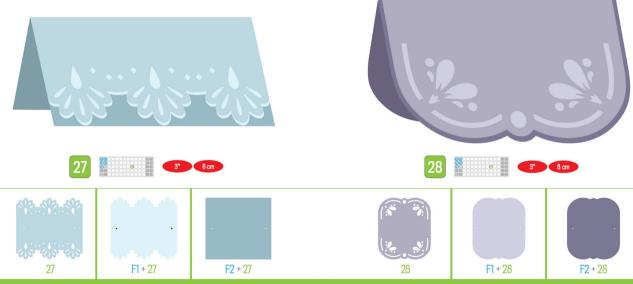






















		KAAA A		
	31	F1 + 31		

	F2 + 31	F3 + 31		
31	F4 + 31	F5 + 31		

	X X X X X X X	°≂∍'≂∍'≂⇒	
	32	F1 + 32	
)	
		@@@@@@@@@@@@@@@@	
₣ ⋇⋬⋸⋇⋬⋸⋇⋬⋸⋇⋬⋸⋇⋬⋸⋇⋬⋸⋇⋬⋸⋇⋬⋸⋇⋬⋸⋇⋬	F2 + 32	F3 + 32	
32	F4+32	F5 + 32	










			******	RARRAR		
33	F1 + 33	F2 + 33	34	F1 + 34	F2 + 34	









<i>~</i> &&&&&					(
35	F1 + 35	F2 + 35	36	F1 + 36	F 2 + 36	

0	0	-	-	0	00	-	00	-	-	0	2	~	3
and		e he											-


























F2 + 44



























5" 13 cm









.







*2015 Provo Craft & Novelry, Inc. d / b / a CRICUT® All rights reserved / Tous droits réservés / Todos bs derechos reservados 10855 South River Front Parkway, Suite 400, South Jordan, UT 84095 Made In China / Fabriqué en Chine / Hecho en China Manufactured for Provo Craft & Novelty, Inc. / Fabriqué pour Provo Craft & Novelty, Inc. / Fabricado para Provo Craft & Novelty, Inc.